Motivational Parent Management Training (MPMT): An Efficacy Trial for Offenders Living in the Community

Lew Bank, PI Oregon Social Learning Center

Gary Weeber, Co-I
Oregon Social Learning Center

Suzi Gonzalez, Co-I
Director
Lincoln County Department of Community
Corrections

Carl Reddick
Lincoln County Community Corrections
Parole and Probation

The authors gratefully acknowledge the support provided by Grant No. R01 DA18977 from the Prevention Research Branch, NIDA, and by Grant No. R01 MH46690 from the Prevention Research Branch, NIMH, NIH, US. PHS.



HFP-Newport





















HFP-Newport...





Agency Collaboration

1) One Office Building: Shared Office Space

OSLC: Research

Lincoln County Community Corrections:

Adult Parole and Probation Supervision
Electronic Home Detention Program
Weekly Group Intake of New Offenders





Lincoln County Work Crew: Offenders/Public Service Program

Safe Visitation and Exchange Program:

Grant Program for Monitored Visitation and Exchange of Children

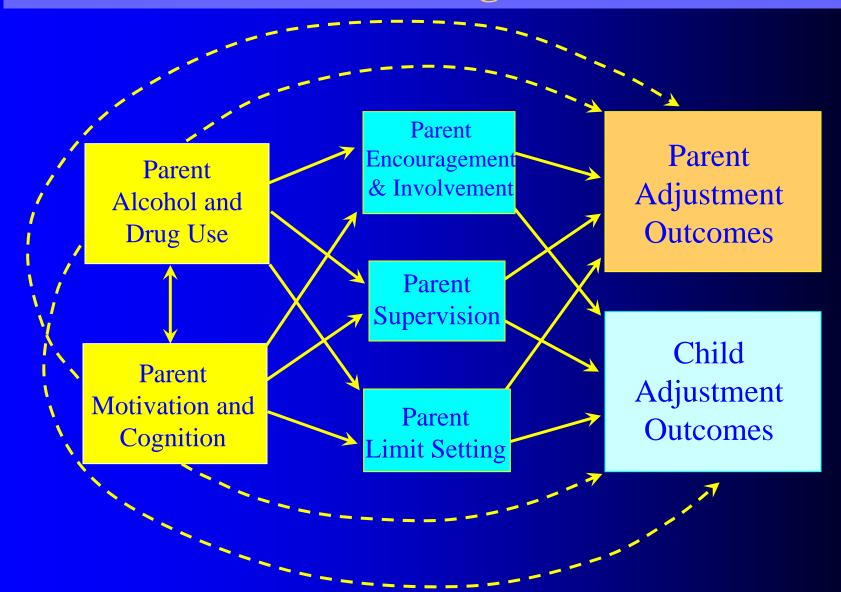
Crossroads

Domestic Violence Intervention Program

Aggression and Control Class

Program for reducing offender violence

Effects of Parent Motivation, Substance Use, and Parenting Skills



Recruitment I

(LCCC or CW Supervised) N = 180 participants & Families

Sample size: N = 180

LCCC clients &

families

Gender: N = 90 men (50%)

N = 90 women (50%)

Significant other: N = 180

spouse, partner, parent or

other relation, friend

Children: N = 270

Projected minimum child sample for each of the 2 intervention groups

Older Younger Infant/Toddler (11-15) (5-10) (0-4)

$$N = 20$$
 $N = 20$ $N = 20$ Boys $N = 20$ $N = 20$ Girls

Cohorts 1 - 3 Baseline Assessment

N = 44 Adult Dyads: Primary Adult (PA) Offender & Other Adult (OA)

N = 44 Older Children (OC): Mean Age = 6.2, Boys = 55%

N = 14 Younger Siblings (YC): Mean Age = 5.0, Boys = 64, %

- Definitions: Primary Adult, Other Adult, Older/Only Child, Younger Child
- ► High Rates of Self-Reported:
 - ► Alcohol and Drug Use
 - ► Criminal Activity
- Elevated Parent and Teacher Child Adjustment Scores (CBCLs and TRFs)

Participant Characteristics Age, Gender, & Physical Custody

Cubicat	of D' Alk(DA)						Other Adult (OA)				
Subject =		Primary Adult (PA)			Other Adult (OA)						
Variable Description	N	Min	Max	Mean*	SD	N	Min	Max	Mean*	SD	
Other Adult lives with Primary Adult	44	0	1	57%	0.5						
Adult Baseline Age	44	20	58	30.9	7.9	44	20	69	37.4	12.6	
Adult Gender = Male	44	0	1	43%	0.5	44	0	1	27%	0.5	
Adult under active supervision	44	0	1	70%	0.5	44	0	1	9%	0.3	
Adult under bench supervision	44	0	1	25%	0.4	44	0	1	11%	0.3	

Subject =		Older Child (OC)			Younger Child (YC)					
Variable Description	N	Min	Max	Mean*	SD	N	Min	Max	Mean*	SD
Child Baseline Age	44	0	16	6.2	4.7	14	0	10	5.0	3.1
Child Gender = Male	44	0	1	55%	0.5	14	0	1	64%	0.5
Child lives with Primary Adult	44	0	1	59%	0.5	14	0	1	57%	0.5
Child lives with Other Adult	44	0	1	61%	0.5	14	0	1	50%	0.5
OA is Live-In Parent Figure	44	0	1	61%	0.5	14	0	1	57%	0.5
PA is More Primary Parent (than OA)	44	0	1	57%	0.5	14	0	1	64%	0.5
Child in foster care	44	0	1	23%	0.4	14	0	1	21%	0.4
Child has active case with DHS	44	0	1	30%	0.5	14	0	1	36%	0.5

*NOTE: Yes/No variables are coded 0 = No, 1 = Yes. These means are shown as %.

Adult Dyad Primary Adult (PA) & Other Adult (OA) Relationships & Gender

Primary Adult (PA) Gender * Other Adult (OA) Gender Crosstabulation

Count

		Other Adult (OA) Gender		
		Female	Male	Total
Primary Adult	Female	14	11	25
(PA) Gender	(PA) Gender Male		1	19
Total		32	12	44

Primary Adult (PA) relationship to Other Adult (OA) * Other Adult (OA) lives with Primary Adult (PA) * Primary Adult (PA) Gender Crosstabulation

	Primary Adult			Other Adult with Primary	` '	
	(PA) Gender			No	Yes	Total
	Female	Primary Adult (PA)	Spouse	0	1	1
		relationship to Other Adult	Partner	0	8	8
		(OA)	Friend	3	0	3
			Relative	6	5	11
			Other	2	0	2
		Total		11	14	25
	Male	Primary Adult (PA)	Spouse	0	3	3
NOTE T	<u> </u>	relationship to Other Adult	Partner	2	7	9
	e cases of "other"	(OA)	Relative	3	1	4
	partner; two are n of a study child.		Other	3	0	3
5.10 111011	. o. a olaa, oliila.	Total		8	11	19

Children Age and Gender

Older Child (OC) Gender * Younger Child (YC) Gender Crosstabulation

Count

		Younger (Ger	` ,	
		Female	Male	Total
Older Child (OC)	Female	3	4	7
Gender	Male	2	5	7
Total		5	9	14

Older Child (OC) Age Category * Older Child (OC) Gender Crosstabulation

Count

		Older Ch Ger	` ,	
		Female	Male	Total
Older Child (OC)	Age 0 - 4	11	10	21
Age Category	Age 5 - 9	6	6	12
	Age 10 - 15	3	8	11
Total		20	24	44

Younger Child (YC) Age Category * Younger Child (YC) Gender Crosstabulation

		Younger (Ger		
	Female	Male	Total	
Younger Child (YC)	Age 0 - 4	4	4	8
Age Category	Age 5 - 9	1	5	6
Total		5	9	14

Family Structure: Relationships

Other Adult (OA) relationship to Older Child (OC) * Primary Adult (PA) relationship to Older Child (OC) * PA is More Primary Parent (than OA) for OC Crosstabulation

Count

PA is More Primary Parent				dult (PA) relati Ider Child (OC	•	
(than OA) for OC			Bio-parent	Stepparent	Other	Total
No	Other Adult (OA) relationship to	Bio-parent	10	3	1	14
	Older Child (OC)	Grandparent	5	0	0	5
	Total		15	3	1	19
Yes	Other Adult (OA) relationship to	Bio-parent	3			3
	Older Child (OC)	Stepparent	1			1
		Other	11			11
		Grandparent	8			8
		Aunt or uncle	2			2
	Total		25			25

NOTE: Of all 11 cases where an the OA's relationship was "Other" to the Older Child, 8 were "partner" to the PA and 3 were "friends."

Other Adult (OA) relationship to Younger Child (YC) * Primary Adult (PA) relationship to Younger Child (YC) * PA is More Primary Parent (than OA) for YC Crosstabulation

PA is More Primary Parent (than OA) for				Adult (PA) to Younger (YC)	
YC			Bio-parent	Stepparent	Total
No	Other Adult (OA) relationship	Bio-parent	3	1	4
	to Younger Child (YC)	Grandparent	1	0	1
	Total		4	1	5
Yes	Other Adult (OA) relationship	Bio-parent	1		1
	to Younger Child (YC)	Other	4		4
		Grandparent	3		3
		Aunt or uncle	1		1
	Total		9		9

Family Structure: Living Arrangements

Older Child (OC) lives with Primary Adult (PA) * Older Child (OC) lives with Other Adult (OA) * PA is

More Primary Parent (than OA) for OC Crosstabulation

Count

PA is More Primary			Older Child with Other	` '	
Parent (than OA) for OC			Not at all	Full time	Total
No	Older Child (OC) lives	Not at all	2	9	11
	with Primary Adult (PA)	Full time	0	8	8
	Total		2	17	19
Yes	Older Child (OC) lives	Not at all	7	0	7
	with Primary Adult (PA)	Full time	8	10	18
	Total		15	10	25

Younger Child (YC) lives with Primary Adult (PA) * Younger Child (YC) lives with Other Adult (OA) * PA is More Primary Parent (than OA) for YC Crosstabulation

PA is More Primary			Younger Child (YC) lives with Other Adult (OA)		
Parent (than OA) for YC			Not at all	Full time	Total
No	Younger Child (YC) lives	Not at all	1	2	3
	with Primary Adult (PA)	Full time	0	2	2
	Total		1	4	5
Yes	Younger Child (YC) lives	Not at all	3	0	3
	with Primary Adult (PA)	Full time	3	3	6
	Total		6	3	9

Household Characteristics

"PA: Where do you live?" * Primary Adult (PA) Gender Crosstabulation

Count

		Primary A Gen	, ,	
		Female	Male	Total
"PA: Where	Apartment/house/mobile home you rent	10	8	18
do you live?"	House you own	0	4	4
	Friends apartment or house	2	1	3
	Relatives apartment or house	7	5	12
	Homeless or emergency housing	1	0	1
	Other	4	1	5
Total		24	19	43

PA: How many adults currently live in your household, including yourself? * Older Child (OC) lives with Primary Adult (PA)

Crosstabulation

Count

			(OC) lives Adult (PA)	
		Not at all	Full time	Total
PA: How many adults	1	5	3	8
currently live in your	2	5	15	20
household, including yourself?	3	6	6	12
	4	0	2	2
	10	1	0	1
Total		17	26	43

PA: How many children currently live in your household? * Older Child (OC) lives with Primary Adult (PA) Crosstabulation

		Older Child with Primary		
		Not at all	Full time	Total
PA: How many	0	7	0	7
children currently	1	5	17	22
live in your	2	1	7	8
household?	3	0	2	2
	4	1	0	1
	5	1	0	1
Total		15	26	41

Adult Marital Status

"PA: What is your current marital status?" * Primary Adult (PA) Gender Crosstabulation

Count

		Primary A Gen		
		Female	Male	Total
"PA: What is	Single	13	9	22
your current	Married	1	5	6
marital status?"	Separated	2	2	4
	Divorced	8	3	11
Total		24	19	43

"OA: What is your current marital status?" * Other Adult (OA) Gender Crosstabulation

 -		Other Ad Gen		
		Female	Male	Total
"OA: What is	Single	13	8	21
your current	Married	10	2	12
marital status?"	Divorced	7	1	8
	Widowed	2	0	2
Total		32	11	43

Adult Race & Ethnicity

"PA: Do you consider yourself Hispanic or Latino?" * PA: What do you consider your race to be?

Crosstabulation

Count

		PA: Wha	PA: What do you consider your race to be?				
		Black/ African- American	White	American Indian/Alaska Native	Multiracial	Total	
"PA: Do you	No	1	31	3	5	40	
consider yourself Hispanic or Latino?"	Yes	0	0	0	2	2	
Total		1	31	3	7	42	

DA: Do you consider yourself Hispanic or Latino?" * OA: What do you consider you race to be? Crosstabulation

Count					
		OA: What			
			American Indian/Alaska		
		White	Native	Multiracial	Total
"OA: Do you consider yourself	No	35	4	2	41
Hispanic or Latino?"	Yes	0	0	1	1
Total		35	4	3	42

Adult Level of Education

"PA: What is the highest grade in school you completed?" * Primary Adult (PA) Gender Crosstabulation

Count

		Primary A Gen		
		Female	Male	Total
"PA: What is the	8th grade or less	1	0	1
highest grade in	Some high school	7	8	15
school you	High school graduate/GED	11	10	21
completed?"	Some college	3	0	3
	2 year college graduate	2	0	2
	Postgraduate	0	1	1
Total		24	19	43

"OA: What is the highest grade in school you completed?" * Other Adult (OA) Gender Crosstabulation

		Other Ad Gen		
		Female	Male	Total
"OA: What is the	8th grade or less	2	0	2
highest grade in	Some high school	7	4	11
school you completed?"	High school graduate/GED	11	7	18
	Some college	10	0	10
	2 year college graduate	1	0	1
	Postgraduate	1	0	1
Total		32	11	43

Primary Adult Employment

"PA: Current work situation?" * Primary Adult (PA) Gender Crosstabulation

Count

			Primary Adult (PA) Gender		
		Female	Male	Total	
"PA: Current	Employed full time	4	10	14	
work situation?"	Employed > 20 hours a week	3	3	6	
	Employed < 20 hours a week	3	3	6	
	Unemployed	14	2	16	
	Retired, not working	0	1	1	
Total		24	19	43	

"OA: Current work situation?" * Other Adult (OA) Gender Crosstabulation

		Other Ad Ger		
		Female	Male	Total
"OA: Current	Employed full time	12	6	18
work situation?"	Employed > 20 hours a week	8	0	8
	Employed < 20 hours a week	5	0	5
	Unemployed	5	5	10
	Retired, not working	2	0	2
Total		32	11	43

Primary Adult's Income

"PA: What is your gross monthly family income?" * Older Child (OC) lives with Primary Adult (PA) Crosstabulation

Count

		Older Child with Primary		
		Not at all	Full time	Total
"PA: What is your	Less than \$1000	8	10	18
gross monthly	\$1000 - 1999	3	10	13
family income?"	\$2000 - 2999	2	6	8
	\$3000 - 3999	1	1	2
	\$4000+	1	1	2
Total		15	28	43

"PA: What was your gross annual family income last year?" * Older Child (OC) lives with Primary Adult (PA) Crosstabulation

		Older Child with Primary		
		Not at all	Full time	Total
"PA: What was your	<\$5000	6	7	13
gross annual family	\$5000 - 9999	2	3	5
income last year?"	\$10,000 - 19,999	3	10	13
	\$20,000 - 39,999	3	6	9
	\$40,000 - 59,999	0	1	1
	\$60,000+	1	0	1
Total		15	27	42

Adult Alcohol & Drug Use Testing Results (OOS) & Context

Subject =		Prin	nary A	dult (PA)	Other Adult (OA			ult (OA)	
Variable Description	N	Min	Max	Mean*	SD	N	Min	Max	Mean*	SD
OOS Tested Positive for Amphetamine	39	0	1	18%	0.4					
OOS Tested Positive for Methamphetamine	39	0	1	18%	0.4					
OOS Tested Positive for Marijuana	39	0	1	3%	0.2					
"How old were you when you first got drunk or used any drugs?"	41	6	40	14.5	5.5	39	5	33	15.0	5.7
"During the past 90 days, did you use alcohol or drugs at home?"	41	0	1	44%	0.5	41	0	1	44%	0.5
"During the past 90 days, did you use alcohol or drugs at someone elses home?"	41	0	1	41%	0.5	41	0	1	24%	0.4
"During the past 90 days, did you use alcohol or drugs at a party bar?"	41	0	1	27%	0.4	41	0	1	34%	0.5
"During the past 90 days, did you use alcohol or drugs with family?"	41	0	1	39%	0.5	41	0	1	44%	0.5
"During the past 90 days, did you use alcohol or drugs with friends?"	41	0	1	46%	0.5	41	0	1	51%	0.5
			_							

*NOTE: Yes/No variables are coded 0 = No, 1 = Yes. These means are shown as %.

PA: OOS Tested Positive for Amphetamine * PA: OOS Tested Positive for Methamphetamine * PA: OOS Tested Positive for Marijuana Crosstabulation

PA: OOS Tested			PA: OOS Positi ^o Methamp		
Positive for Marijuana			Negative	Positive	Total
Negative	PA: OOS Tested Positive for Amphetamine	Negative	30	2	32
		Positive	2	4	6
	Total		32	6	38
Positive	PA: OOS Tested Positive for Amphetamine	Positive		1	1
	Total			1	1

Adult History of Tobacco, Alcohol & Drug Use Self Report

When was the last time (if ever) you ...

		ked or ny kind acco?	use kind alco	d of		alcohol ou were nk?	used marijuana, hashish, other THC?		used speed	
	PA	OA	PA	OA	PA	OA	PA	OA	PA	OA
	Count	Count	Count	Count	Count	Count	Count	Count	Count	Count
Never	1	3		3	1	3	2	9	2	14
1+ years ago	3	8	11	4	20	20	24	14	20	21
4-12 months ago			5	7	5	4	6	10	11	2
1-3 months ago	2	1	7	3	7	6	2	3	3	4
1-4 weeks ago		1	3	8	3	3		1		
3-7 days ago	1	2	6	10	3	5	2		4	
1-2 days ago	34	26	9	6	2		5	4	1	
Total	41	41	41	41	41	41	41	41	41	41

NOTE: At this point we have only 41 Parent Interviews out of the 44 possible for this sample.

Adult Criminal History Self Report

Subject =	Pr	Primary Adult (PA) Other Ad						t (OA)
Variable Description	N	Min	Max	Mean*	N	Min	Max	Mean*
"In your lifetime, about how many tickets have you gotten for minor traffic	41	0	50	8.6	41	0	100	5.7
violations?"								
"In your lifetime, about how many times have you been arrested, charged with a	41	1	54	8.5	41	0	55	3.8
crime and booked?"								
"How many times were you convicted or adjudicated?"	41	0	30	4.4	41	0	20	1.8
"Are you currently involved in traffic court?"	41	0	1	17%	41	0	1	12%
"Are you currently involved in a child custody case?"	41	0	1	32%	41	0	1	15%
"Are you currently involved in divorce proceedings?"	41	0	1	5%	41	0	1	7%
"Are you currently involved in a law suit?"	41	0	0	0%	41	0	1	5%
"Are you currently involved in any other civil procedings?"	41	0	1	15%	41	0	1	5%
"Have you ever been arrested for burglary or breaking and entering?"	41	0	1	27%	41	0	1	17%
"Have you ever been arrested for simple assault or battery?"	41	0	1	34%	41	0	1	20%
"Have you ever been arrested for possession, dealing, distribution or sale of drugs?"	41	0	1	56%	41	0	1	17%
"Have you ever been arrested for probation or parole violations?"	41	0	1	51%	41	0	1	7%
"Have you ever been arrested for status or other offenses?"	41	0	1	56%	41	0	1	12%
"Are you currently on probation?"	41	0	1	73%	41	0	1	15%
"Are you currently on parole?"	41	0	1	17%	41	0	0	0%
"Are you currently assigned to a sentencing alternative or treatment program (TASC)?"	41	0	1	17%	41	0	1	5%
"Do you have any outstanding fines or restitution you must pay as a result of a criminal,	41	0	1	76%	41	0	1	32%
traffic, civil or administrative court ruling?"								
*NOTE: Vac/No variables are coded 0 - No. 1 - Vac. These means are shown as %								

^{*}NOTE: Yes/No variables are coded 0 = No, 1 = Yes. These means are shown as %.

Adult Criminal History

Number of Jail/Prison Sentences by Gender

Subject =	Primary Adult (PA)				Other Adult (OA)			
Variable Description	N	Min	Max	Mean	N	Min	Max	Mean
"In your lifetime, about how many tickets have you gotten for minor traffic	41	0	50	8.6	41	0	100	5.7
violations?"								
"In your lifetime, about how many times have you been arrested, charged with a	41	1	54	8.5	41	0	55	3.8
crime and booked?"								
"How many times were you convicted or adjudicated?"	41	0	30	4.4	41	0	20	1.8

"PA: Number of prior jail or prison sentences" * Primary Adult (PA) Gender Crosstabulation

Count

		Primary A Ger		
		Female	Male	Total
"PA: Number	0	10	4	14
of prior jail or	1	8	4	12
prison	2 -4	2	5	7
sentences"	5 - 10	2	4	6
	11+	2	2	4
Total		24	19	43

"OA: Number of prior jail or prison sentences" * Other Adult (OA) Gender Crosstabulation

		Other Ad Ger		
		Female	Male	Total
"OA: Number	0	29	5	34
of prior jail or 1	1	2	1	3
prison	2 -4	1	3	4
sentences"	5 - 10	0	1	1
	11+	0	1	1
Total		32	11	43

Adult Criminal History

Age at First Incarceration

"PA: Age at first incarceration" * Primary Adult (PA) Gender Crosstabulation

Count

		Primary A Gen	, ,	
		Female	Male	Total
"PA: Age at first	Juvenile	0	2	2
incarceration"	18 - 21	6	8	14
	22 - 30	5	3	8
	31 - 45	3	2	5
Total		14	15	29

"OA: Age at first incarceration" * Other Adult (OA) Gender Crosstabulation

		Other Ad Gen		
		Female	Male	Total
"OA: Age at first	Juvenile	0	2	2
incarceration"	18 - 21	2	2	4
	31 - 45	1	2	3
Total		3	6	9

Adult Criminal History Last Arrest

"PA: When was the last time you were arrested, charged with a crime, and booked?" * Primary Adult on active supervision Crosstabulation

Count

	Primary Adu super			
		No	Yes	Total
"PA: When was the last time you were arrested, charged with a crime, and	1+ years ago	7	11	18
	4-12 months ago	4	13	17
booked?"	1-3 months ago'	1	4	5
	1-4 weeks ago	0	1	1
Total		12	29	41

"OA: When was the last time you were arrested, charged with a crime, and booked?" * Other Adult (OA) Gender Crosstabulation

	Other Ad Ger			
		Female	Male	Total
"OA: When was the last time you were arrested, charged with a	Never	16	1	17
	1+ years ago	14	6	20
crime, and booked?"	4-12 months ago	0	2	2
	1-3 months ago'	1	1	2
Total		31	10	41

Adult Self Report Recent Criminal Activity

			Free	quency (of Respo	onses	
During the past 12 months, how many times have you		Zero	Once	2-5 Times	6-15 Times	Over 15 Times	Total
purposely damaged or destroyed property that	PA	36	2	3			41
did not belong to you?"	OA	37	1	3			41
bought, received, possessed or sold any stolen	PA	35	5	1			41
goods?"	OA	38		1	1	1	41
hit someone or got into a physical fight?"	PA	28	8	3	2		41
int someone of got into a physical light:	OA	30	6	4	1		41
hurt someone badly enough they needed	PA	35	4	1	1		41
bandages or a doctor?"	OA	38	2	1			41
driven a vehicle while under the influence of	PA	32	1	2	3	3	41
alcohol or illegal drugs?"	OA	34	1	2	2	2	41
sold, distributed or helped to make illegal	PA	35		3		3	41
drugs?"	OA	39				2	41
done something else that would have gotten	PA	36	2	1		2	41
you into trouble if the police knew about it?"	OA	38	2			1	41

Adult Program Involvement

Program Involvement

Subject	et = Primary Adult (PA)		Other	Adult (OA)				
Variable Description	N	Mean*	N	Mean*				
"Are you currently attending any treatment programs?"	43	63%	42	31%				
"Currently attending alcohol or drug program"	43	51%	43	26%				
"Currently attending mental health program"	43	19%	43	7%				
"Currently attending domestic violence program"	43	12%	43	2%				
"Do you have any past program involvement?"	43	86%	43	51%				
"Have attended alcohol or drug program"	43	65%	43	37%				
"Have attended mental health program"	43	30%	43	21%				
"Have attended domestic violence program"	43	16%	43	7%				
"Have attended work crew program"	43	33%	43	12%				
"Have attended parenting program"	43	12%	43	12%				
*NOTE V - /N 1.10 N - 1 V - Th 0/								

*NOTE: Yes/No variables are coded 0 = No, 1 = Yes. These means are shown as %.

Child Behavior Checklist Scores Parent & Teacher Report

Reporting Agent =	Teacher					More Primary Parent (PA or OA)										
Subject =		Older	Child	(OC)	Y	ounge	r Chil	d (YC)	C	Older	Child	(OC)	Yo	unge	r Chil	d (YC)
Variable Description	N	Min	Max	Mean	N	Min	Max	Mean	N	Min	Max	Mean	N	Min	Max	Mean
* Rule-Breaking Behavior T-Score	9	50	66	56.7	4	55	62	57.3	19	50	73	59.5	4	50	67	55.5
Anxious Depressed T-Score	13	50	64	56.7	6	51	57	53.5	33	50	70	56.3	11	50	67	55.8
Withdrawn T-Score	13	50	80	58.4	6	51	63	56.7	33	50	76	56.4	11	50	73	57.9
Aggressive Behavior T-Score	13	50	69	58.5	6	50	61	53.3	33	50	76	59.1	11	50	76	57.1
Externalizing T-Score	13	41	69	56.5	6	41	61	53.2	33	32	74	57.6	11	40	73	53.7
** Overt Antisocial Mean (Snyder)	13	0	1.0	0.41	6	0	0.5	0.21	33	0	1.2	0.54	11	0	1.3	0.51

^{*} NOTE: The Rule-Breaking score is only computed for children over 5. The items are not asked on the pre-school version of these forms.

^{**} NOTE: The Overt AS score is a mean of antisocial items, therefore the range is 0-2 following the CBCL. All other scores are Achenbach T-Scores.

Child Behavior Checklist Scores Parent Report – Youths Age 11+

Reporting Agent =	More Primary Parent (PA or OA)						
Subject =	Older Child (OC)						
Variable Description	N	Min	Max	Mean			
Rule-Breaking Behavior T-Score	8	50	67	59.0			
Anxious Depressed T-Score	8	50	68	56.3			
Withdrawn T-Score	8	53	66	58.8			
Aggressive Behavior T-Score	8	50	68	57.0			
Externalizing T-Score	8	44	66	57.8			
** Overt Antisocial Mean (Snyder)	8	0	1.0	0.42			

NOTE: These are scores for the 8 children who were age 11 or older at baseline. Note that all were the "Older Child". Teacher data was only returned for one child, so only parent report (PCBC) is shown here.

** NOTE: The Overt AS score is a mean of antisocial items, therefore the range is 0-2 following the CBCL. All other scores are Achenbach T-Scores.

Youth Substance Use Youth (Age 11+) Self Report

When was the last time (if ever) you ...

	smoked or used any kind of tobacco?	used any kind of alcohol?		used marijuana, hashish, other THC?	used *ANY OTHER DRUG?
	Older Child Count	Older Child Count	Older Child Count	Older Child Count	Older Child Count
Never	4	4	6	5	6
1+ years ago		1	1		1
4-12 months ago	1		1		
1-3 months ago		2		1	
1-4 weeks ago		1		1	
3-7 days ago	1			1	
1-2 days ago	2				1
Total	8	8	8	8	8

^{*} NOTE: Several other specific drugs were asked about. This item takes the most recent report of any of the following: Crack; other cocaine; inhalants; heroin or heroin blend; nonprescription methadone; pain killers, opiates, or analgesics; PCP or angel dust; acid, LSD, or other hallucinogens; anti-anxiety drugs or tranquilizers; speed; downers; or "some other drug."

NOTE: These eight youths had a mean age of 13.1; six of them were male; seven of them were living with the PA, and one was in foster care.



Project Basics

- Target population is families with one or more parents on adult parole or probation
- 1 or 2 eligible children
- Random assignment into a Community As Usual or HFP group
- HFP group receives experimental curriculum:
 - Cognitive Behavioralism/Motivational
 - PMT
 - Weekly home visitation
- Measurement at baseline, intervention termination and 12 months later



Hypotheses

- Motivation and attention levels will be predictive of degrees of engagement
- MPMT/HFP participation will result in reduced risk for substance abuse and recidivism
- More gains in parenting skills will be evident in the MPMT/HFP group
- Children in the MPMT/HPF families will demonstrate better behavior in school, with peers and reduced alcohol/drug risk
- Parents adjustment will be impacted by the improvement in their children's behavior

Evolution—Concepts & Actions

Shift intervention focus to criminal justice family unit

 Build an intervention curriculum with a focus on motivating participation—cognitive behavioralism

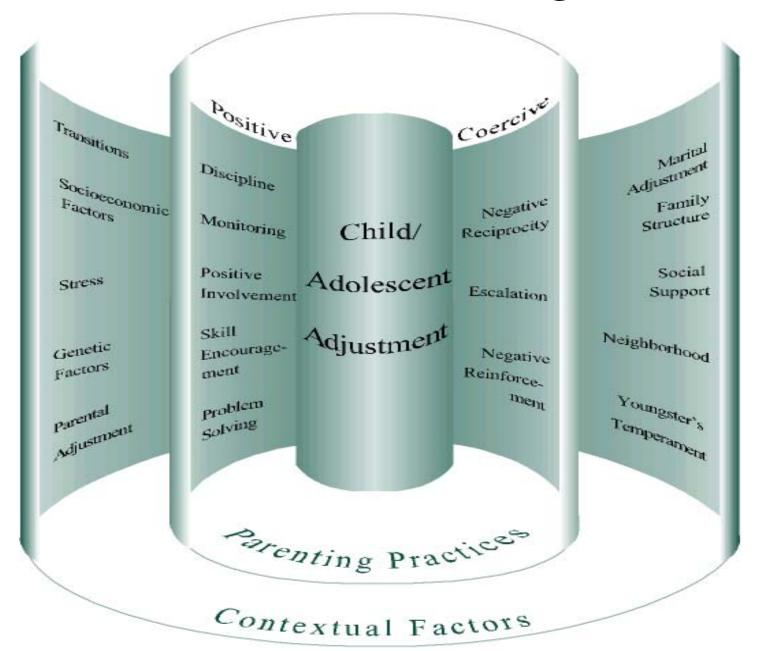
 Combine increased motivation with skill development with parenting skills—Parent Management Training



Evolution....

- Enhance intervention through home visitation, providing
 - ✓ Support for critical family service needs
 - ✓ Hands-on application of curriculum through home assignments
 - ✓ Oversight of the family regarding child safety issues
- Strengthen deliver through agency collaboration connecting the critical pieces...
 - Oregon Social Learning Center
 - Lincoln County Community Corrections
 - Lincoln County Children's Advocacy Center
 - State Department of Human Services/Child Welfare

A Social Interaction Learning Model



PERMANENT EXIT

PRE-CONTEMPLATION What you see is what you get.

What you see is what you get. I don't have a problem. I'm only doing this because they're making me.

MAINTENANCE

It's been hard work but I don't want to go back. I've changed who I hang out with. It's worth hanging on to these changes

RELAPSE

ACTION

I'm making some changes and things seem to be working

My people are starting to notic things are getting better

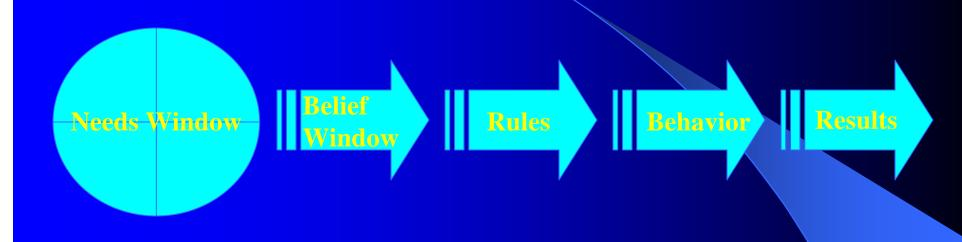
CONTEMPLATION

OK. So maybe there is a problem. It's going to be tough to change. If I do change, then everything will be different.

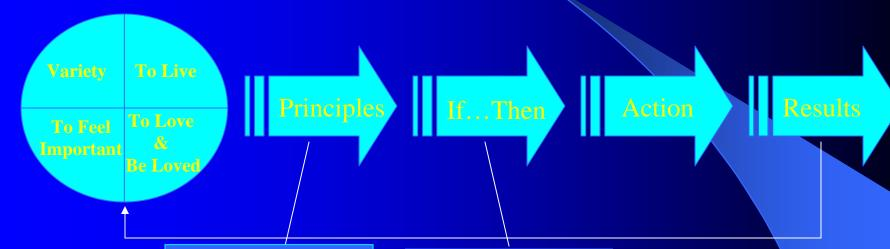
DETERMINATION

I can't keep going on like this. I've got to make some changes. It's time; I'll give i a try.

The Franklin Reality Model



The Franklin Reality Model



Belief Window

A set of principles that we have accepted as true facts & believe will satisfy our needs

Rules:

Govern our behavior in an IF-THEN relationship

Hypotheses

- Greater motivation and less serious A+D involvement will be predictive of better engagement and completion rates for community offenders in both the MPMT and community as usual groups
- Successful participation in MPMT—as compared with the "as usual" control—will result in reduced risk for alcohol and drug use, reduced levels of PO sanctions, improved trajectories of PO ratings, and reductions in parent recidivism
- Gains in parenting skills will occur in MPMT as compared with the community as usual control condition
- Increments in parenting skills will produce better behavioral, peer, school, and internalizing outcomes for children and adolescents, and reduced alcohol and drug risk for adolescents

Recruitment II

$Courts \Rightarrow LCCC$

Vast majority with A + D issues (e.g., DUI, Dirty UA, drug use or sales)

At least one child (age 0-16) with regular contact

Volunteer to participate

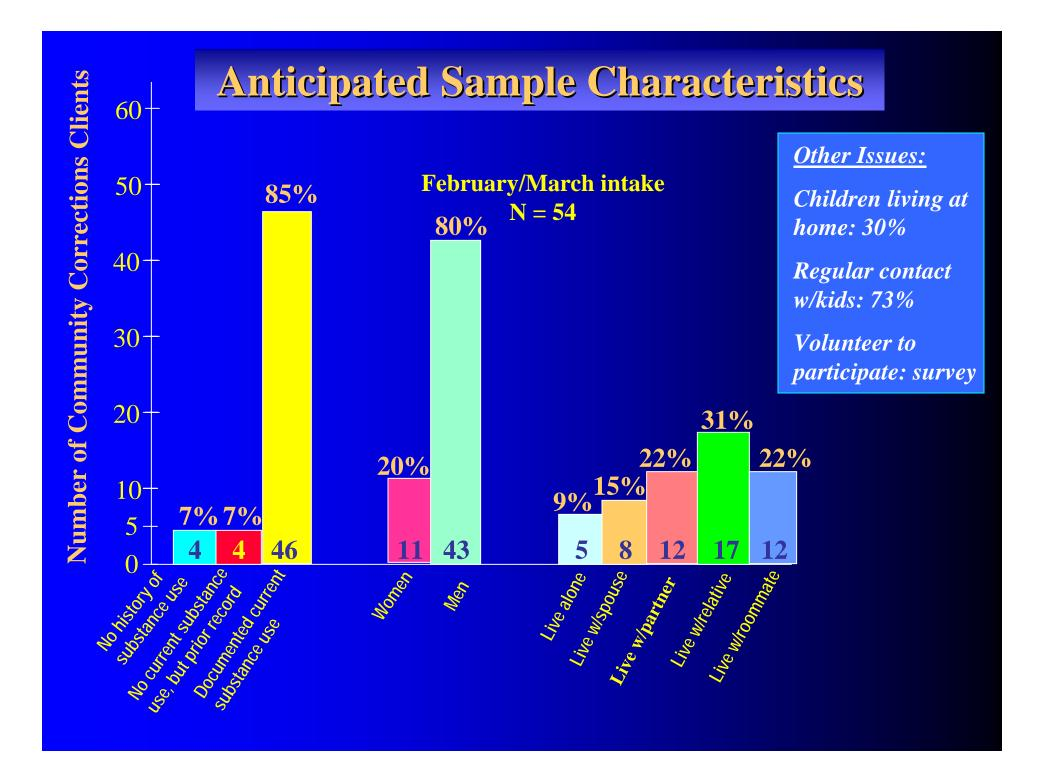
N = 18 families/cohort 54 families per year (Years 2,3,4,) Monthly inflow of

clients to LCCC: 33

Annual: 396

Continuing: 200+

1 cohort = 18 participant families/4 month period Random assignment to 2 groups by matched pair method



Key Constructs

(Taken at BL, TM, & 12 mo. FU)

LCCC Supervision Client

- •Demos
- -employment
- -income
- -housing
- Alcohol/Drug Use
- Antisocial Behavior
- •Family Management
- -supervision
- -encouragement/involvement
- -limit setting
- •Cognitive Restructure
- •Emotion Regulation
- Attention Deployment
- Motivation for Change

Method

- Interview
- •Lab task
- Questionnaires
- •Significant other ratings
- •Staff ratings

Additional Measures

- •PO ratings
- Sanctions
- •Official records
- Weekly "engagement" ratings for MPMT participation

Child/Adolescent

- Demos
- Externalizing
- Internalizing
- Peer Relations
- Deviant Peers
- Academic Performance
- •Alcohol & Drug Use risk (ages 11-16 only)

Method

- Parent report
- •Significant other report
- Teacher report
- •Child report
- Official records
- Laboratory assessment

Preliminary Findings

- ► 47/50 show improved GAF
- >33/50 show improved financial stability (or maintained stability)
- ≥ 38/50 show improved housing stability (or maintained stability)
- ► 46/50 show improved baseline allegations of child abuse
- 9/50 show allegations of child abuse following MPMT completion
- ► 46/50 children in these families show improvement in functioning (or maintained positive functioning) Note: some families have multiple children
- ≥21/50 families had at least one parent with a new arrest following MPMT termination
- ➤ 33/50 families showed improvement in custody status for their children (7/17 not showing improvement were in 12/04 termination cohort; improvements in custody status are anticipated for some of these children)
- ≥ 37/50 families maintained positive contact between parents and children