APA Presentation Substance Abuse Pharmacotherapy: From Antabuse to Zenova-vax

Thomas Kosten MD

Waggoner Chair and Professor of Psychiatry & Neuroscience, Baylor College of Medicine

President – College on Problems of Drug Dependence

Past President – American Academy of Addiction Psychiatry

Outline of Presentation

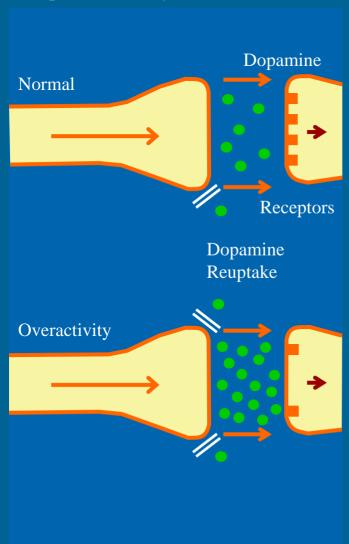
▶ Focus on Stimulants

- **▶** Disulfiram (Antabuse)
 - Dopamine & pharmacogenetics

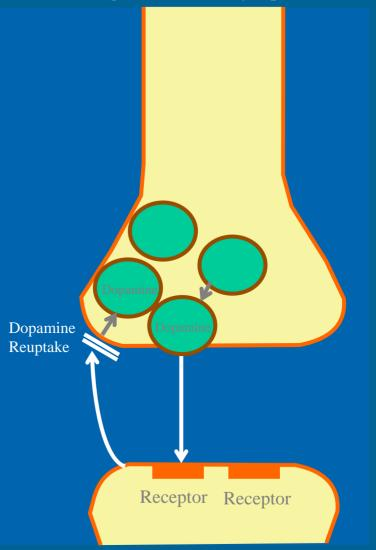
- Cocaine vaccine (Zenova-vax)
 - Blocking cocaine entry into brain

How Cocaine Alters the Brain: Dopamine Damage & Parkinsonism

Receptor Sensitivity

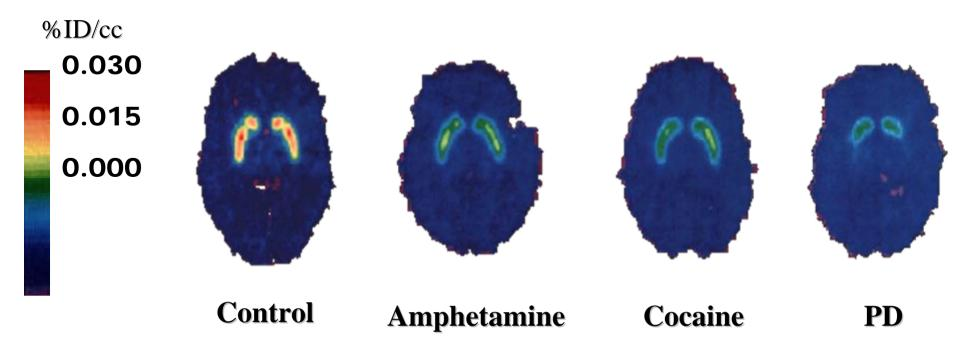


Sites of Drmcg Action at the Synapse



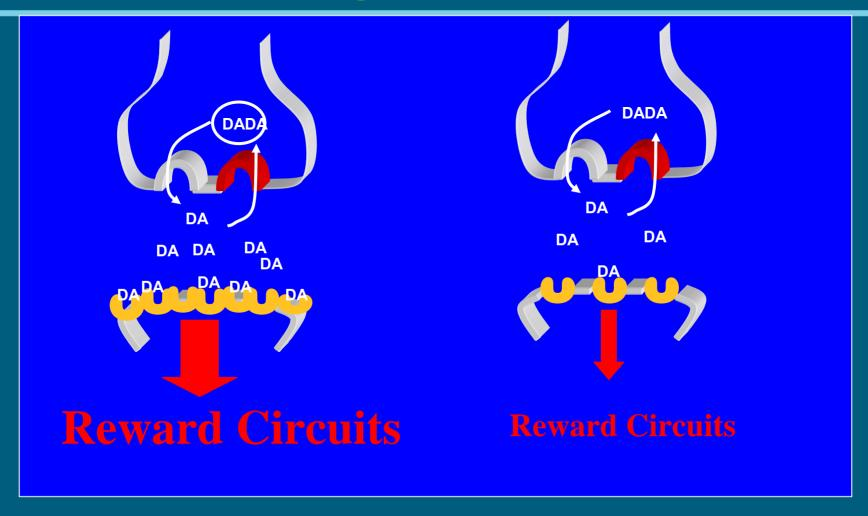


Parkinsonian (PD) Brain Abnormalities in Cocaine Abusers





Hypodopaminergic State In **Drmcg Addiction**



Non Drmcg Abuser Addicted Subject

Dopamine Agonist Therapy Reverse Craving and Attenuate Priming

- Reverse stimulant induced dopamine deficiency – receptors down, transporters up
- ▶ D2 agonists not effective bromocriptine
- Indirect agonists promising
- ▶ Disulfiram: inhibit dopamine beta hydroxylase conversion of dopamine to norepinephrine



Disulfiram increases dopamine (DA) by inhibiting its conversion to norepinephrine (NE)

NE neuron

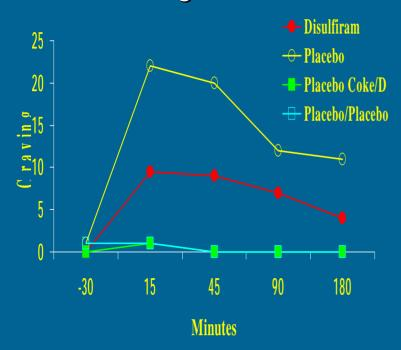
Low DβH reduces
DA to NE conversion

Higher Dopamine (lower NE) for release

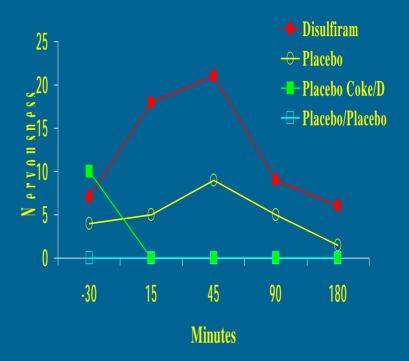
DA and NE-responsive Neuron Alpha 2 and DA1 receptors

Disulfiram Effects on Acute Cocaine (2mg/kg I.N.) Yellow (cocaine alone), Red (disulfiram + cocaine)

Craving for cocaine



Nervousness from cocaine



Cocaine Free Urines Across 5 Disulfiram Clinical Studies (n=337)

Study (n)

vs Naltrexone (18)

w Buprenorphine (20) w Methadone (67)

Psychotherapy (117)
Match Study (115)

Meta Average

Disulfiram vs. Placebo

% Cocaine Free Urines

90% vs 66%

41% vs 25%

35% vs 25%

55% vs 40%

57% vs 45%

55% vs 40%

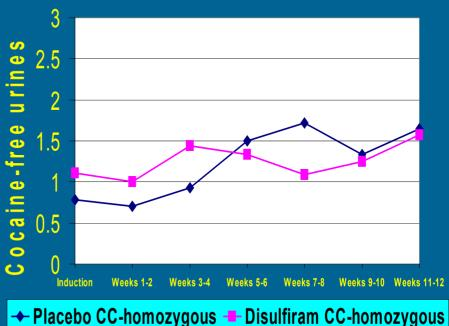
Disulfiram vs. Placebo: Cocaine-free urines

High cocaine use group, stratified by *DBH* genotype Pink line is disulfiram (n=75) (Schottenfeld 2004)

TT + CT (lower D β H):



CC (higher DβH):



Conclusions for Disulfiram

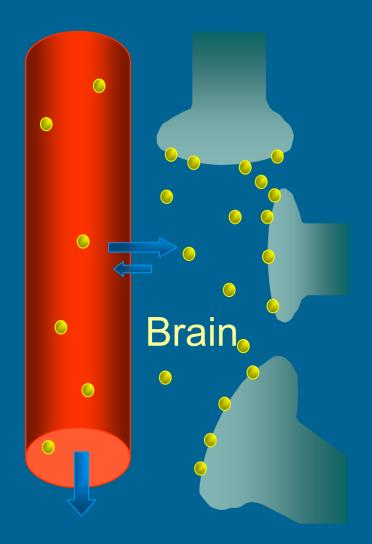
- ▶ Disulfiram increases cocaine-free urines more than placebo (55% vs 40%)
- ► Individuals with genetically lower plasma DBH levels (CT and TT genotypes at –1021C>T) showed the best response to disulfiram.
- Mechanism may be reduced craving, reduced withdrawal and increased cocaine-induced dysphoria

Immunotherapy and Vaccines for Cocaine Dependence

Drugs of abuse easily enter the brain

Capillary

Blood Flow

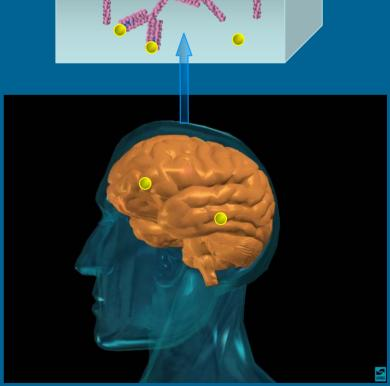




Antibodies can reduce brain concentrations

Capillary **Blood Flow** Brain

Antibody holds drugs in blood stream

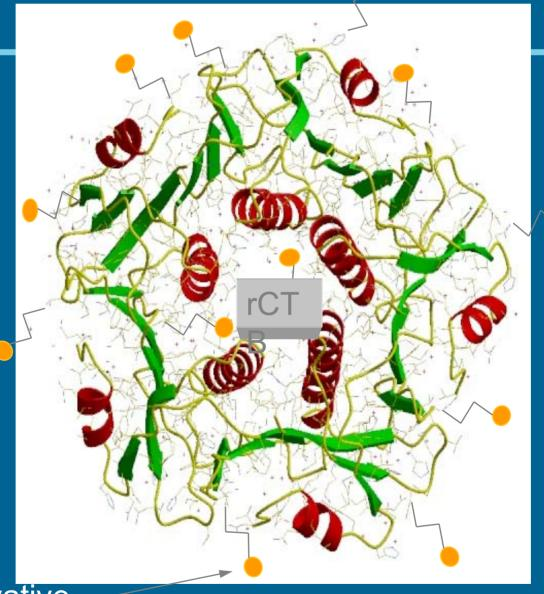


<u>{|||</u>

CocaineVaccine: What is it?

- Active immunisation
- Hapten: Cocaine derivative
- Carrier protein: Cholera toxin B (rCTB)
- ► Aluminium hydroxide adjuvant

Cocaine bound to Cholera toxin



cocaine derivative

Effects of cocaine vaccine in animals

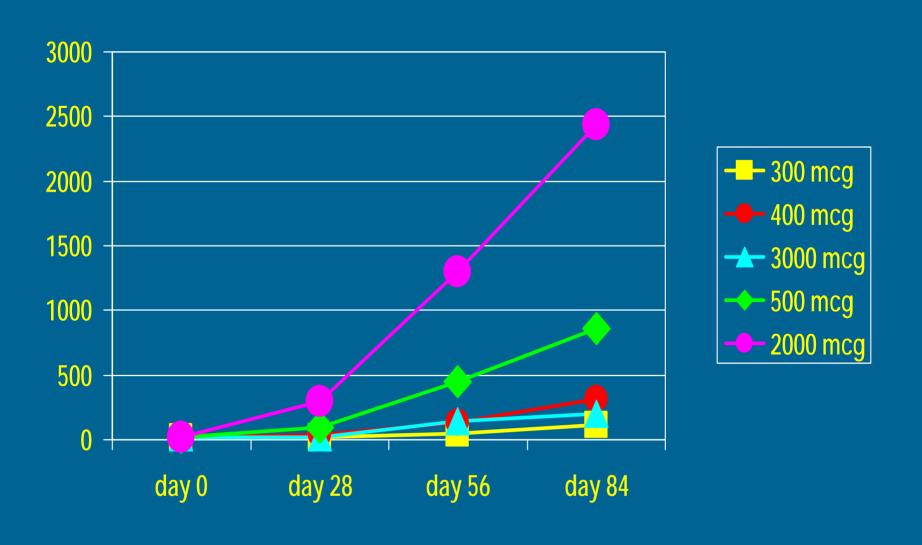
- Vaccine generated antibodies can bind modest amounts of injected cocaine
- ► NO animal toxicity. Even at several times a clinically relevant dose
- Vaccine decreased cocaine self administration (SA) in rodents

Safety of Vaccine & Cocaine Antibodies in Humans

- ► Safety: no major adverse events: year FU
- ► Injection events: temperature elevations (minimal), headache (10%), sore throat (6%)
- ▶ Rise in antibody significant after third dose at week 4 and peaks after fifth (12 wk) dose.
- ▶ Decline in antibody levels from peak evident by four months after initial vaccination and drops to undetectable after 9-12 months

Cocaine Antibody (AB) rise with 3 months of dosing

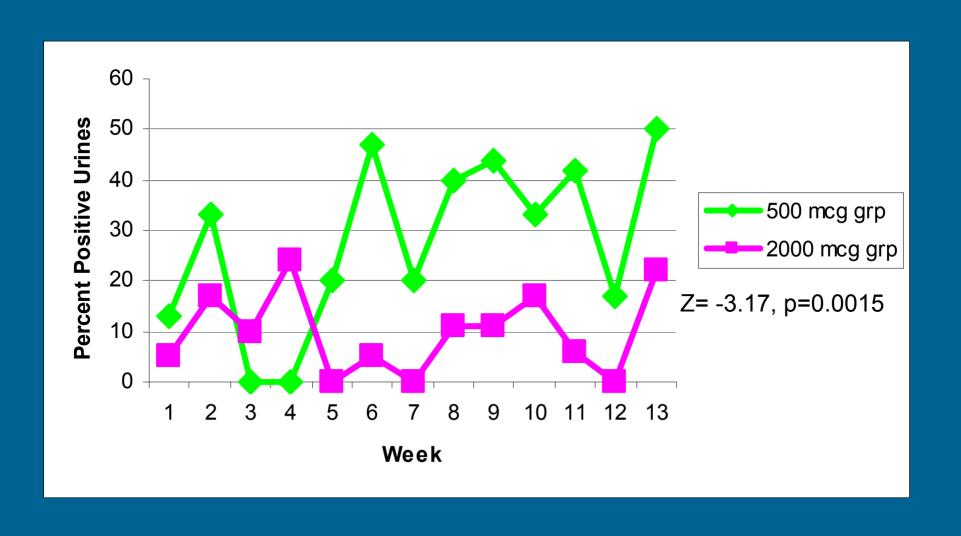
Five dosing schedules: 3 to 5 doses, 100, 400, 1000 mcg





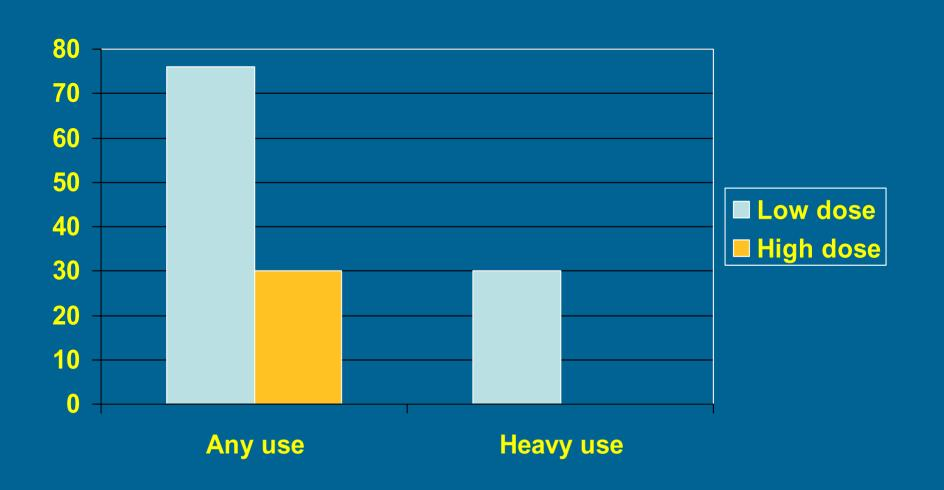
Fewer cocaine urines at higher Vaccine Dose

Vaccination makes antibodies by Week 4 (n=11)



Less relapse to cocaine use with high vs low dose vaccination

(Percent of patients relapsing in each dosage group)





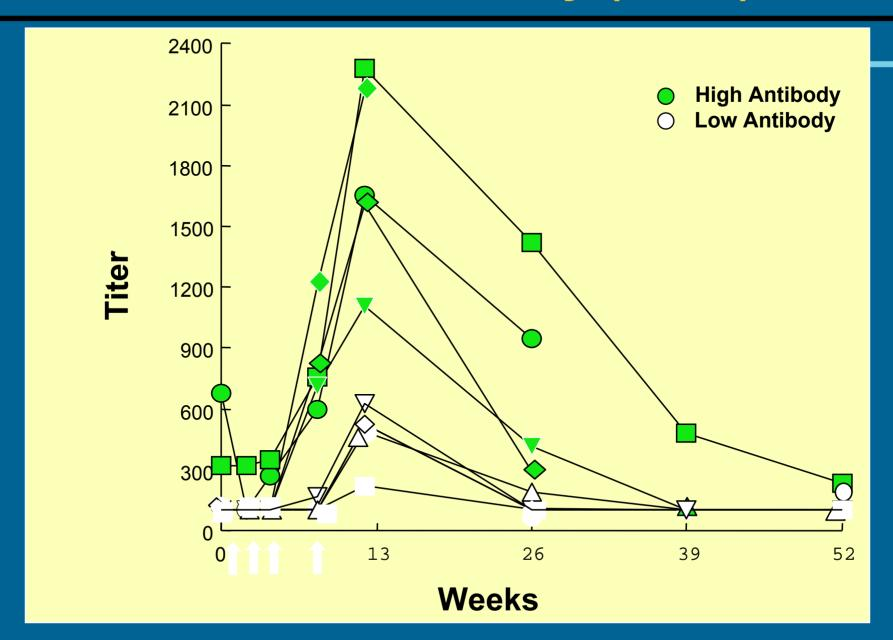
Human Laboratory Study Meg Haney – Columbia University

Determine direct relationship between plasma antibody levels and cocaine's subjective and cardiovascular effects

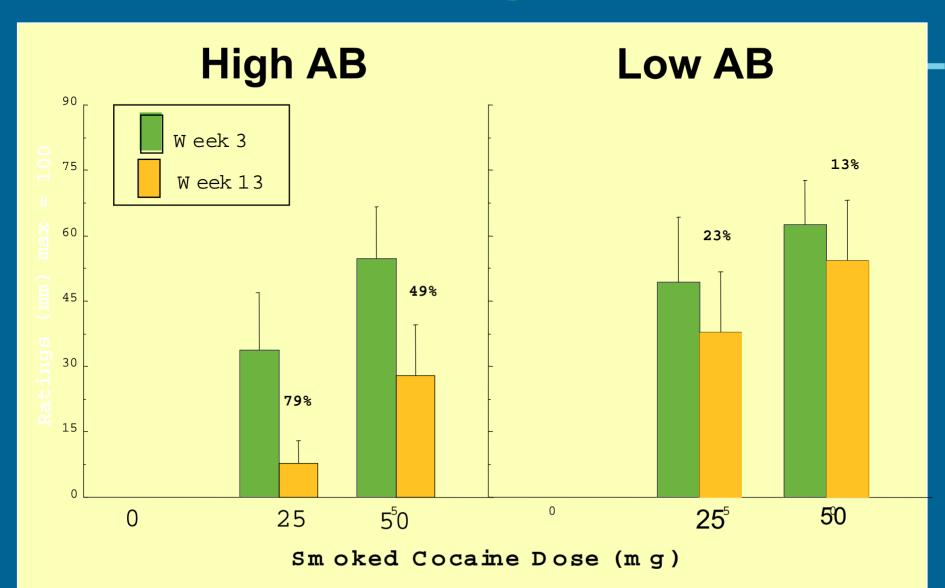
Administer smoked cocaine (0, 25, 50 mg) to non-treatment seeking, cocaine-dependent research volunteers pre-vaccine and for 12 weeks post-vaccine



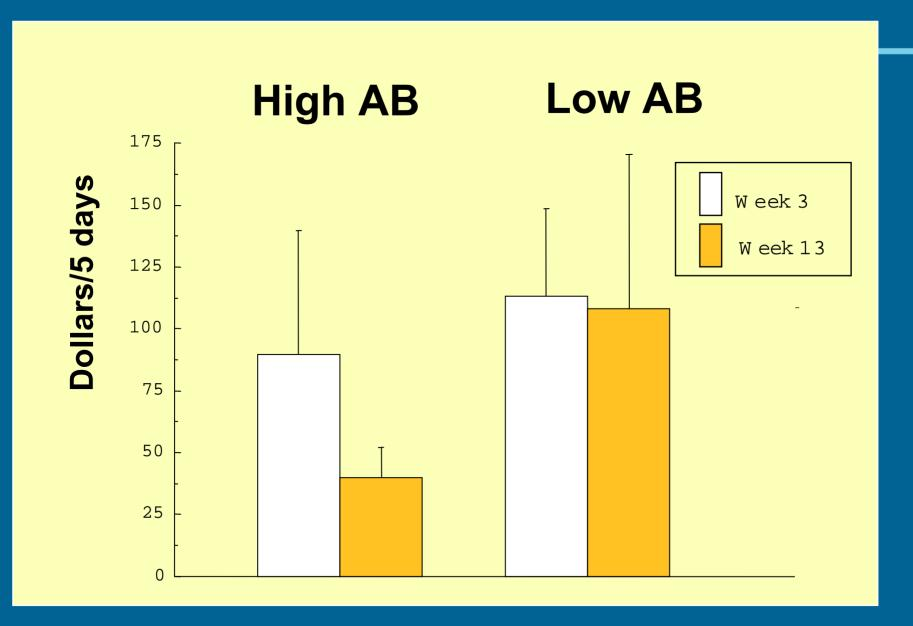
Plasma Antibody (n=10)



Good Drug Effect



Self-reported Cocaine Use



Conclusions:Human cocaine administration

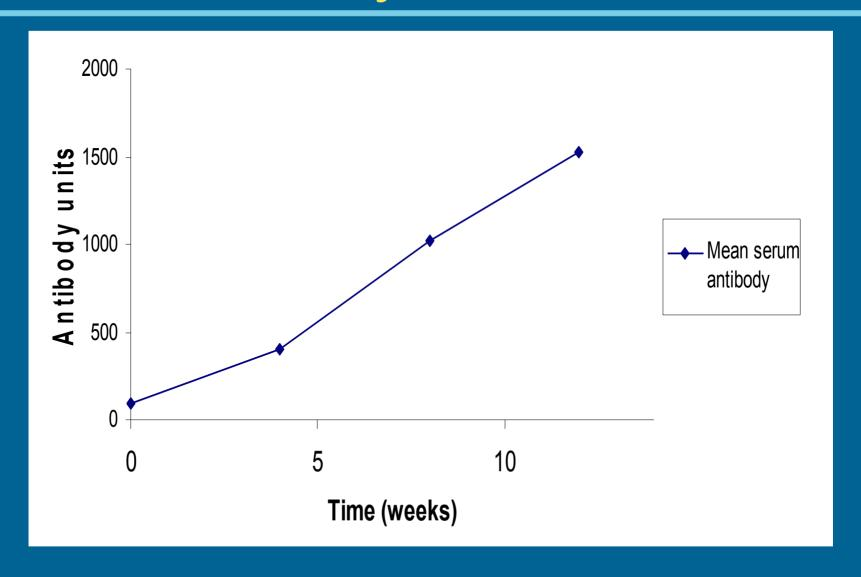
- > Current results encouraging:
 - Vaccine well tolerated; safe in combination with cocaine
 - Reliable antibody production: 50% volunteers
 - Those who produced antibody showed a substantial decrease in cocaine intoxication
- Outpatient cocaine use reduced in those producing high antibody levels

Outpatient cocaine vaccine RCT in methadone patients

Cocaine Vaccine Study Design (methadone patients)

- Double blind placebo-controlled randomised clinical trial
- ► 114 methadone-maintained cocaine dependent patients
- Vaccinated with 5 x 360 µg TA-CD over 12 weeks
- Urine toxicology 3x/week
- Serum antibody levels assessed at 0, 4, 8, 12 weeks

Mean serum antibody levels (0-12 weeks)



Promise of Stimulant Pharmacotherapies

- ▶ Disulfiram reduces stimulant abuse perhaps by increasing dopamine available in brain and reducing norepinephrine
- ► Pharmacogenetic matching of patients to disulfiram treatment shows promise
- Newer treatments include cocaine vaccine with efficacy support from human cocaine administration and recent placebo RCT