Addiction Performance Project

A NIDAMED CME & CE Program

Featuring a Dramatic Reading of Act III of

Long Day's Journey into Night

by Eugene O'Neill

Produced by

OUTSIDE
THE WIRF

With medical consultation from **Elizabeth Gaufberg, MD, MPH**





Funded by







Facts About Drug Use

If your patient was abusing prescription or illicit drugs, would you know?

In 2009...

- 23.5 million persons aged 12 or older needed treatment for an illicit drug or alcohol use problem in the past year, but only 2.6 million received treatment at a specialty facility.
- 7.0 million persons aged 12 or older used prescription psychotherapeutic drugs nonmedically in the past month.
- 3.1 million persons aged 12 or older used an illicit drug for the first time within the past 12 months. This averages to about 8,500 initiates per day.

Addiction Performance Project

A NIDAMED CME & CE Program

Featuring a Dramatic Reading of Act III of

Long Day's Journey into Night

by Eugene O'Neill

Produced by



With medical consultation from

Elizabeth Gaufberg, MD, MPH





Funded by







Long Day's Journey into Night is presented by special arrangement with Dramatists Play Service, Inc., New York.

About the Addiction Performance Project

The Addiction Performance Project offers healthcare providers a unique learning experience to help erase the stigma associated with addiction and promote a healthy dialogue that fosters compassion, cooperation, and understanding for patients living with this disease. This project is part of NIDAMED,



A NIDAMED CME & CE Progra

NIDA's outreach to practicing health professionals and those in training.

Each performance begins with a dramatic reading of Act III of Eugene O'Neill's Long Day's Journey into Night by award-winning professional actors. The reading is followed by a brief expert panel reaction and facilitated audience discussion. Topics may include:

- provider biases,
- the challenges and opportunities in caring for drug-addicted patients, and
- how best to incorporate screening, brief intervention, and referral to treatment into healthcare settings.

The Addiction Performance Project was developed and produced by Outside the Wire, LLC, with medical consultation from Elizabeth Gaufberg, MD, Harvard Medical School.

Table of Contents

About the Addiction Performance Project
Addiction Performance Project Continuing Medical Education Information
How Do You Start a Conversation About Your Patient's Drug Use?
How Do You Address Patient Resistance?
Other NIDAMED Tools & Resources
Patient Materials for Your Practice
NIDA's Centers of Excellence for Physician Information

drugabuse.gov/nidamed

Discover NIDAMED +







An Introduction to NIDA's Tools, Resources, and Videos



A NIDAMED CME & CE Program

Visit drugabuse.gov/nidamed/APP for more information about NIDA's Addiction Performance Project

Questions? Contact NIDAMED at nidamed@nida.nih.gov

Addiction Performance Project Continuing Education Information

NIDA's Addiction Performance Project begins with professional actors performing a dramatic reading of Act III of Eugene O'Neill's Long Day's Journey into Night. Next, a multidisciplinary panel briefly shares responses to the performance, relating personal experiences caring for addicted patients. In the final segment, an expert facilitator uses the play's key themes as a catalyst to guide an audience discussion of the issues surrounding patients with substance use disorders.

After participating in this activity, attendees should be able to:

- Better identify and more successfully treat or refer drug-addicted patients.
- Explore the role of individual biases and beliefs about people who abuse drugs and how these beliefs affect individual physician screening and treatment of patients.
- Use empathy, knowledge, and supporting tools to improve communication skills and confidence in conducting Screening, Brief Intervention, and Referral to Treatment (SBIRT).

Sessions offering CE credit have been approved by the American Psychological Association's Office of Continuing Education in Psychology (CEP) and the Continuing Education Committee (CEC) to offer CE credit for psychologists. The CEP Office and the CEC maintain responsibility for the delivery of the programs.

CE credit: 2 hours. There are no additional fees to attend CE sessions; however, there is a one-time APA processing fee to claim an unlimited number of CE credits. (Member \$65; Nonmember \$90.) Instructions for claiming CE credit for selected sessions are available on the APA's Web site: http://www.apa.org/convention/



How Do You Start a Conversation About Your Patient's Drug Use?

Step 1. Ask the patient about past drug use. Use this Quick Screen question to determine whether additional screening is necessary:

In the past year, how many times have you used the following:

- Alcohol—For men more than 5 drinks in a day; For women more than 4 drinks in a day?
- Tobacco products?
- Prescription drugs for non-medical reasons?
- Illegal drugs?

Source: Smith, P. C., Schmidt, S. M., Allensworth-Davies, D., Saitz, R. (2010). A Single-Question Screening Test for Drug Use in Primary Care. *Arch Intern Med.* 170(13):1155-1160. doi:10.1001/archinternmed.2010.140

Step 2. Determine risk level. If the Quick Screen indicates the patient is at risk for illicit or prescription drug abuse, continue with the NIDA-Modified Alcohol, Smoking, and Substance Involvement Screening Test (NMAS-SIST) online. This Web-based interactive tool presents a short series of screening questions and offers links to resources for addressing tobacco use and at-risk drinking.

Enter patient responses and the tool will generate a substance involvement (SI) score, which determines the risk level and suggests the degree of intervention needed.

Step 3. Depending on risk level, do the following:

Advise: Provide advice about the patient's drug use.

- Recommend quitting before problems (or more problems) develop. Give specific reasons.
- Explain that it is your role as his/her healthcare provider to convey health recommendations.
- Refer patients with suspected co-occurring conditions (e.g., depression, pain) to a relevant specialist.

Assess: Determine the patient's readiness to quit.

- Say something like, "Given what we've talked about, do you want to change your drug use?"
- Raise awareness about drugs as a health problem to patients unwilling to quit. Let them know that you will revisit the issue at future visits.

Assist: Offer help based on patient's readiness level.

 Jointly complete a progress note form with the patient to document the screening results and create a follow-up plan. (Sample Progress Notes are available on the NIDAMED Web site.) Help set concrete and reasonable goals for making a change (see Change Plan Worksheet available on NIDAMED Web site for more information).

Arrange: Refer patient for specialty assessment and/or drug treatment, if necessary.

Find a treatment program with the Substance Abuse Treatment Facility Locator: findtreatment.samhsa.gov.

For more information see: drugabuse.gov/nidamed

How Do You Address Patient Resistance?

(may not be applicable in every case)

(may not be applicable in every case)	
Patient Resistance Scenario	Physician Response
Patient answers "no" to any drug use, seemingly without considering it thoughtfully or is reluctant to give details.	 Gently probe with a question like: "Not even when you were in school?" Encourage discussion by saying "go on" or "tell me more."
Patient is uncomfortable disclosing personal substance use on a form.	 Let the patient know you will follow up in person about the screening. Reinforce that all information provided will be kept confidential when possible. If patient is still uncomfortable, skip screening but provide information about harms associated with drug use.
Patient appears ashamed or embarrassed about recommendations to change substance use behaviors.	 State that this is a health-related medical recommendation and is not meant to judge or stigmatize them. Remind the patient of your role—that physicians have a duty to share test results with their patients.
At-risk patient appears ambivalent to the idea of changing his/her substance use behavior.	 Acknowledge the patient's ambivalence and the fact that ambivalence is common. State your concern about specific ways that drugs may negatively affect your patient's health or personal life.
Patient becomes upset, argumentative.	 Do not argue with the patient. Give the patient time to make a decision (unless the condition is life-threatening). Discuss his/her concerns and reflect them back (e.g., convey that you understand the patient's claim that drugs make them feel better or that their peers use them).
Patient resists referral for additional assessment.	 Explore concerns about the assessment. Emphasize that referral for an assessment may not mean entering substance abuse treatment—and that treatment, if recommended, likely will include different options.
Patient cites barriers to attending the referral appointment.	 Problem solve about barriers and offer support, such as reminder calls, assistance arranging transportation, and child care.
Patient resists the idea of going into formal substance abuse treatment.	 Clearly state that you are not insisting on formal treatment. Explain that treatment is often easier than quitting "cold turkey" and that stopping the use of certain drugs (e.g., alcohol, benzodiazepines) without medical supervision can be dangerous.
In follow-up visits, patient shows no progress with change efforts.	 Acknowledge that change is difficult. Repeat the brief intervention and discuss other ways to support the patient's efforts. Make additional referrals for patients who did not attend the referral.
10	



Other NIDAMED Tools & Resources

These free tools and resources can help healthcare providers screen patients for drug abuse.



Screening Tool Quick Reference Guide. Designed to fit in a coat pocket, this guide provides an abbreviated, handy version of the NMASSIST screening tool and instructions on its use.

Resource Guide: Screening for Drug Use in General Medical Settings. This online guide provides clinicians with the screening tools and procedures needed to conduct screening, brief intervention, and/or treatment referral for at-risk patients.





Patient-Physician Conversation Poster and Postcard.Displaying this poster and postcard will help get the conversation started with patients about all of the drugs they use.

NIDAMED Videos. Offering perspectives on the role of the provider in addiction treatment, the Discover NIDAMED module features interviews with patients in recovery and the NIDA director, Dr. Nora Volkow.




Order FREE Publications at drugabuse.gov/nidamed


Patient Materials for Your Practice

NIDA provides free information that healthcare providers can distribute to their patients. Download these patient materials from drugabuse.gov/nidamed.

Patient Information Sheets.


One-page printouts on Prescription Drug Abuse, Marijuana, and Treatment Options.





Drugs, Brain, and Behavior
The Science of Addiction. Explains
in everyday language how drugs
change the brain in structure and
function.

Drug Facts: Shatter the Myths. A very popular booklet on drug myths and facts for adolescent patients (and their parents).




Coming Soon!

In Fall 2011, NIDA will be offering a booklet for patients to help them navigate the often overwhelming process of selecting a quality addiction treatment facility for themselves or a loved one.



NIDA's Centers of Excellence for Physician Information



The Centers of Excellence for Physician Information (NIDA CoEs) is part of NIDAMED, NIDA's outreach to practicing physicians and physicians in training. Since 2007, the NIDA CoEs have developed innovative drug abuse and addiction curriculum resources to help fill some of the gaps in current medical student/resident physician curricula. For more information about the NIDA CoE program, visit drugabuse.gov/coe/cr-overview.htm. To download free curriculum resources, authored by faculty at medical schools throughout the country, visit drugabuse.gov/coe. These resources are offered in multiple formats, all of which can be incorporated into existing medical curricula.



Boston University School of Medicine

Prescription Drug Abuse: An Introduction

Opioid Risk Management Objective Structured Clinical Exams (OSCE)

Drexel University College of Medicine/ University of Pennsylvania School of Medicine

The Clinical Assessment of Substance Use Disorders

Harvard Medical School/Cambridge Health Alliance

A Faculty Development Workshop for Primary Care Preceptors: Helping Your Residents Care for Patients Requesting Opioids for Chronic Pain

University of Massachusetts Medical School

Minimizing the Misuse of Prescription Opioids in Patients With Chronic Nonmalignant Pain

Tufts University School of Medicine

A Problem-Based Learning Case on Prescription Drug Abuse—"Patient S.K."

University of North Dakota School of Medicine & Health Sciences

Talking to Patients About Sensitive Topics: Communication and Screening Techniques for Increasing the Reliability of Patient Self-Report

Patient-Centered Learning: Substance Abuse in a Physician—The Connor Johnson Case

Creighton University School of Medicine

Methamphetamine Lecture and Interclerkship

Two Problem-Based Learning Cases: Methamphetamine

















VISIT NIDAMED FOR:

Tools and Resources for Physicians and Other Health Professionals

Patient Handouts

Booklets for Teens

Medical School Curriculum Resources

Faculty Development Workshops

For more information from NIDAMED, please visit drugabuse.gov/nidamed





